

## **EU NEIGHBOURS**

south

Nov - Dec 2022

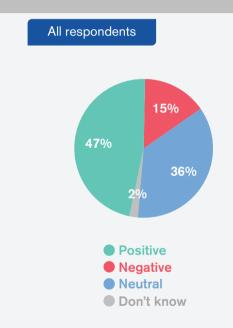





#### **IMAGE OF THE EU**

In general, does the European Union conjure up for you a very positive, fairly positive, neutral, fairly negative or very negative image?

#### **Perceptions of the EU according to:**





#### Positive perceptions of the EU according to:

2017

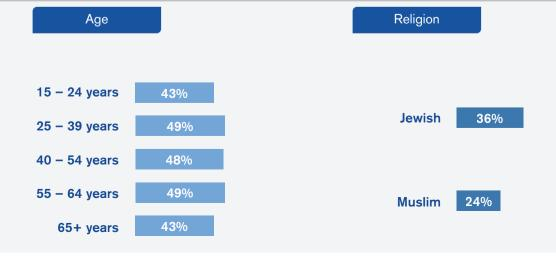
2018

2019

2020

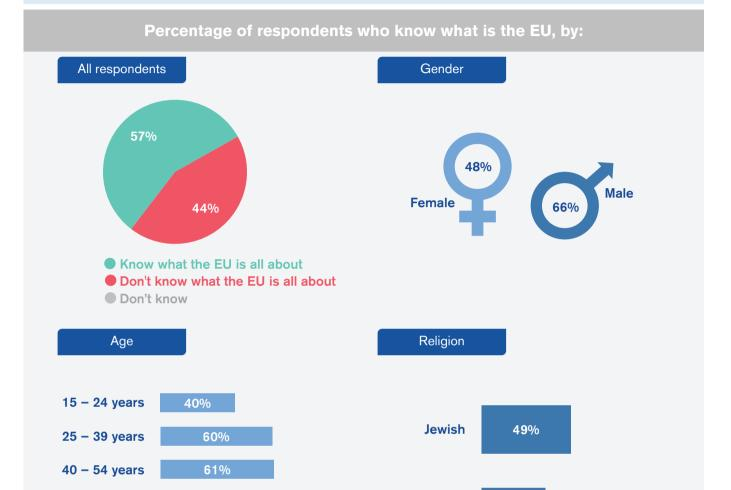
2021

2022



#### **KNOWLEDGE OF THE EU**

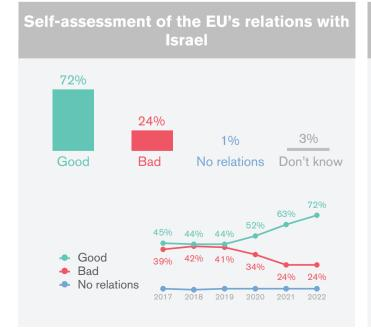
To what extent do you know what the European Union is all about?



#### **EU RELATIONS WITH ISRAEL**

Muslim

**35**%

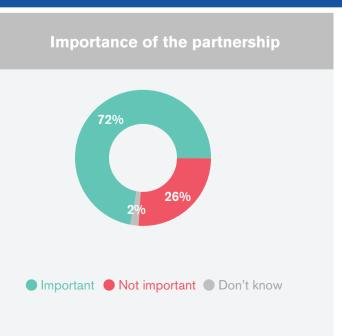


55%

54%

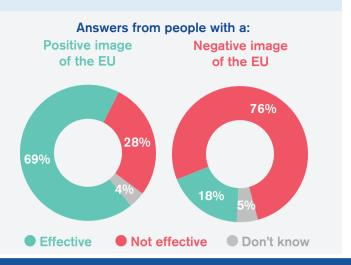
55 - 64 years

65+ years



To what extent do you think that the support provided by the European Union to Israel has been overall effective or not?



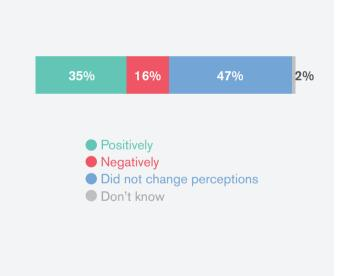


#### **EU'S ACTION**

In which of the following areas would you say Israel has benefited from European Union support?

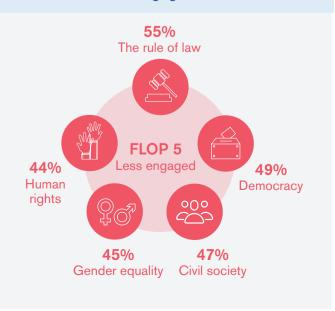


Has the EU's response to the war in Ukraine changed your perceptions of the EU?



#### In which areas do you think the European Union could be more / less engaged in Israel?





#### INFORMATION ON THE EU

## **EU** communication campaign awareness

# Awareness No awareness 67% Don't know 2%

## EU initiatives awareness

78% #StandWithUkraine

64% Violence against Women

42% Syria Conference

38% Team Europe

26% #InTheirEyes

22% Eyes on Blue

## Preferred sources of information on the EU



Internet sources (websites, blogs, search engines) 28%

Online social networks 25%



Discussions with relatives, friends, colleagues **22**%



Television 21%



Daily newspapers 10%



The European
Union's official 10%
website/social media

#### Impact of communications on perceptions of the EU



Positively 33%

6

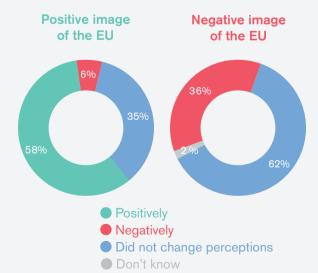
Negatively 12%



Did not change perceptions 53%

All respondents who have heard or seen something about the EU in the last 12 months

#### Answers from people with a:



#### For more information













